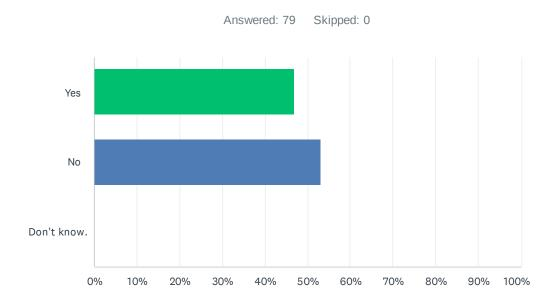
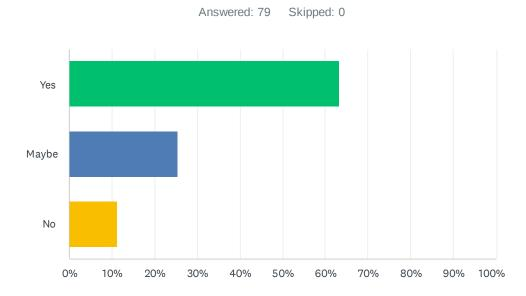
Q1 Have you ever played Padel Tennis or do you play now?



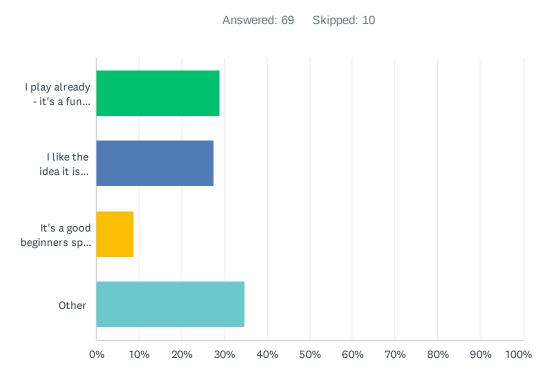
ANSWER CHOICES	RESPONSES	
Yes	46.84%	37
No	53.16%	42
Don't know.	0.00%	0
TOTAL		79

Q2 Would you play Padel if there was a court at the Club?



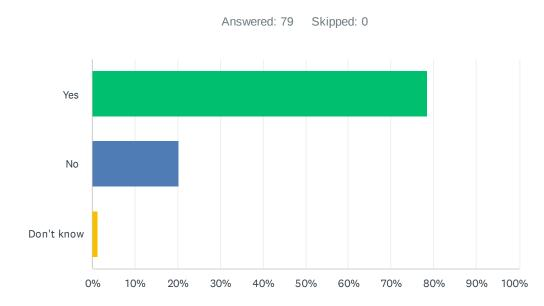
ANSWER CHOICES	RESPONSES	
Yes	63.29%	50
Maybe	25.32%	20
No	11.39%	9
TOTAL		79

Q3 If you answered yes/maybe to the previous question, why would you play Padel? (Ignore if you answered no to previous question)



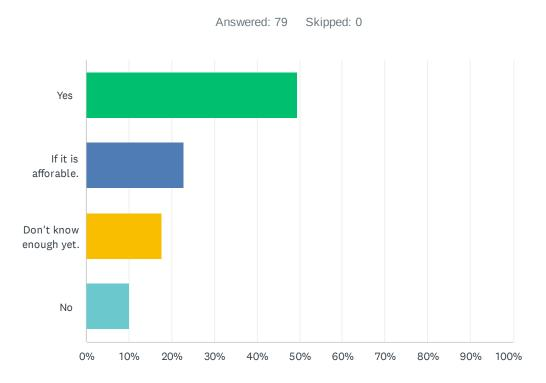
ANSWER CHOICES	RESPONSE	ES
I play already - it's a fun and challenging game.	28.99%	20
I like the idea it is easier to play with less mobility and speed required than tennis. Easier on the joints.	27.54%	19
It's a good beginners sport - easier to control the Padel bat than a tennis raquet.	8.70%	6
Other	34.78%	24
TOTAL		69

Q4 Have you seen the proposal to install a Padel Court at Alton Tennis Club?(http://www.altontennisclub.org.uk/community/alton-tennis-club-7792/atc-padel-court/)



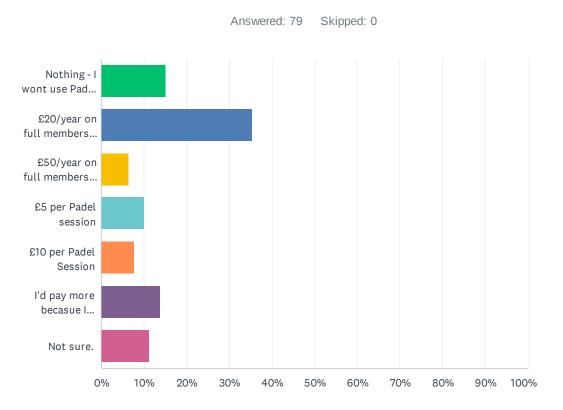
ANSWER CHOICES	RESPONSES	
Yes	78.48%	62
No	20.25%	16
Don't know	1.27%	1
TOTAL		79

Q5 Do you think it is a good idea to add a padel court to the clubs existing 4 tennis courts?

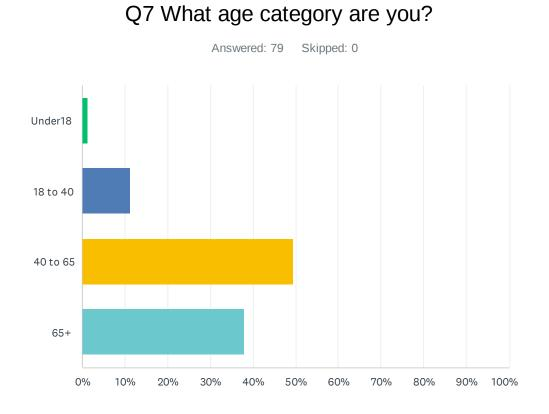


ANSWER CHOICES	RESPONSES	
Yes	49.37%	39
If it is afforable.	22.78%	18
Don't know enough yet.	17.72%	14
No	10.13%	8
TOTAL	-	79

Q6 How much would you be prepared to pay to play Padel at the club. (There will be a "Tennis only" membership with no Padel fees included see first option. We will try to keep Padel fees down, but that depends on funding which this survey will help with).

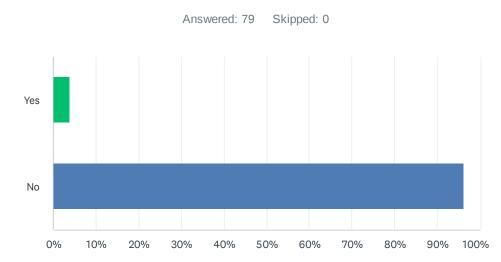


ANSWER CHOICES	RESPONSES	
Nothing - I wont use Padel and I don't want my fees to go up.	15.19%	12
£20/year on full membership (Tennis and Padel)	35.44%	28
£50/year on full membership (Tennis and Padel)	6.33%	5
£5 per Padel session	10.13%	8
£10 per Padel Session	7.59%	6
I'd pay more becasue I really want a Padel court at Alton!	13.92%	11
Not sure.	11.39%	9
TOTAL		79

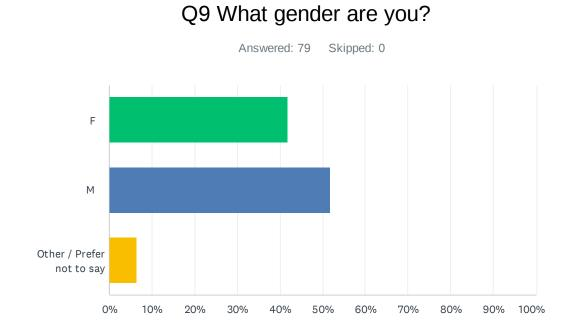


ANSWER CHOICES	RESPONSES	
Under18	1.27%	1
18 to 40	11.39%	9
40 to 65	49.37%	39
65+	37.97%	30
TOTAL		79

Q8 Are you living in Alton in a New Build, built since 2016? (The funding we are applying for comes from Community Infrastructure Levy. That means we get extra credit when members are living in new developments and local to the club.)



ANSWER CHOICES	RESPONSES	
Yes	3.80%	3
No	96.20%	76
TOTAL		79



ANSWER CHOICES	RESPONSES	
F	41.77%	33
Μ	51.90%	41
Other / Prefer not to say	6.33%	5
TOTAL		79

9/9