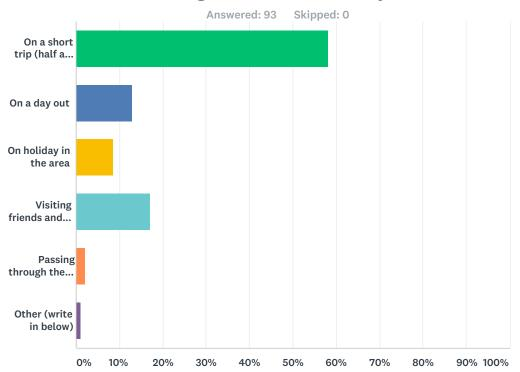
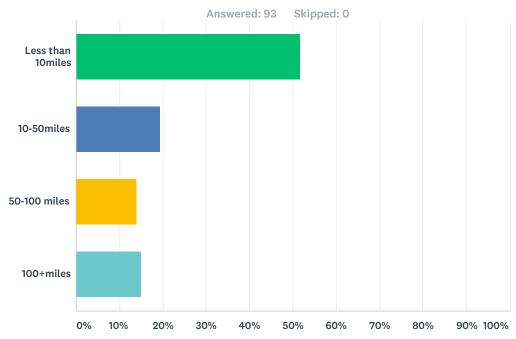
Q1 Which of the following best describes your situation today?



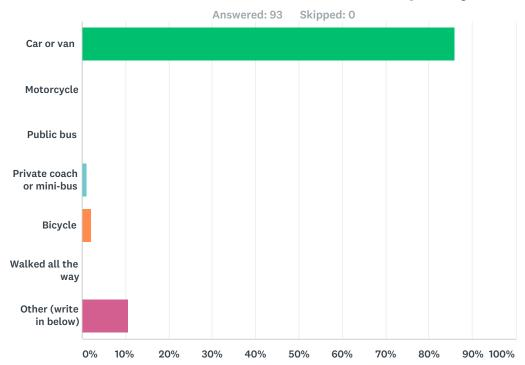
nswer Choices	Responses	
On a short trip (half a day)	58.06%	54
On a day out	12.90%	12
On holiday in the area	8.60%	8
Visiting friends and relatives on holiday in the area	17.20%	16
Passing through the area to/from my holiday destination	2.15%	2
Other (write in below)	1.08%	1
otal Respondents: 93		

Q2 How far did you travel to get here?



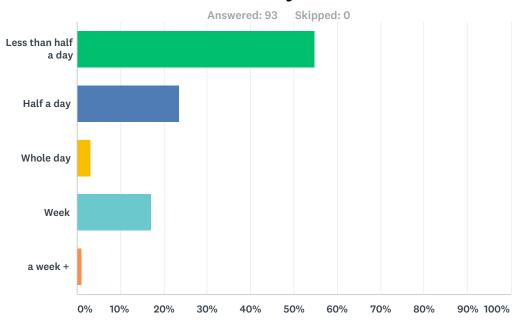
Answer Choices	Responses	
Less than 10miles	51.61%	48
10-50miles	19.35%	18
50-100 miles	13.98%	13
100+miles	15.05%	14
Total		93

Q3 What was the main method of transport you used?



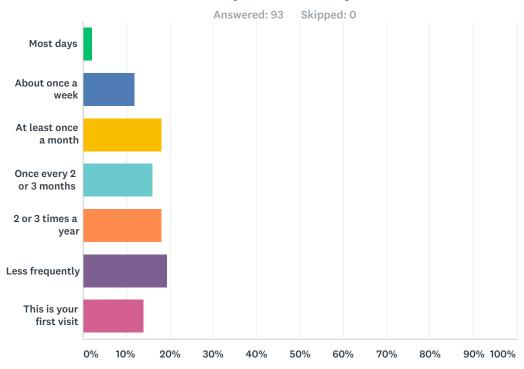
Answer Choices	Responses	
Car or van	86.02%	80
Motorcycle	0.00%	0
Public bus	0.00%	0
Private coach or mini-bus	1.08%	1
Bicycle	2.15%	2
Walked all the way	0.00%	0
Other (write in below)	10.75%	10
Total Respondents: 93		

Q4 How long have you spent or do you intend to spend here today?



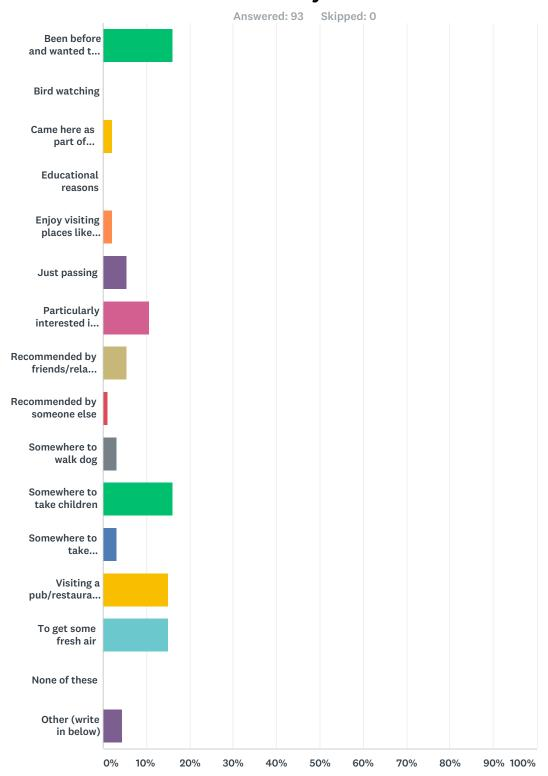
Answer Choices	Responses	
Less than half a day	54.84%	51
Half a day	23.66%	22
Whole day	3.23%	3
Week	17.20%	16
a week +	1.08%	1
Total		93

Q5 How often do you usually visit Hamble?



Answer Choices	Responses	
Most days	2.15%	2
About once a week	11.83%	11
At least once a month	18.28%	17
Once every 2 or 3 months	16.13%	15
2 or 3 times a year	18.28%	17
Less frequently	19.35%	18
This is your first visit	13.98%	13
Total		93

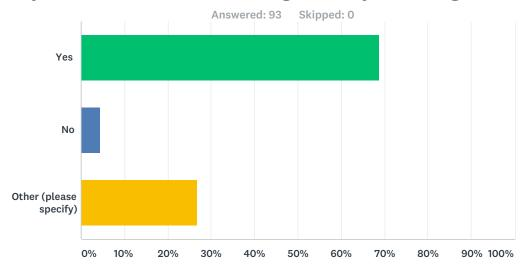
Q6 Which would you say is your main reason for visiting Hamble today?



Answer Choices	Responses	
Been before and wanted to come back	16.13%	15
Bird watching	0.00%	0

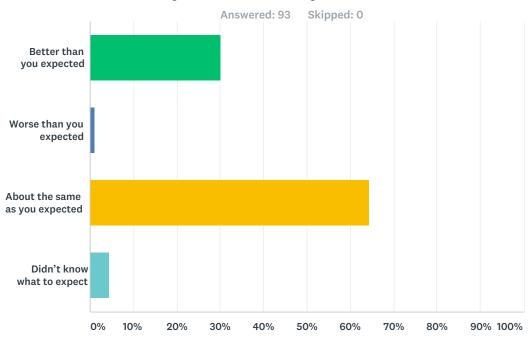
Came here as part of organised trip	2.15%	
Educational reasons	0.00%	
Enjoy visiting places like this	2.15%	
Just passing	5.38%	
Particularly interested in nature at this site	10.75%	
Recommended by friends/relatives	5.38%	
Recommended by someone else	1.08%	
Somewhere to walk dog	3.23%	
Somewhere to take children	16.13%	
Somewhere to take friends/relatives	3.23%	
Visiting a pub/restaurant in the village	15.05%	
To get some fresh air	15.05%	
None of these	0.00%	
Other (write in below)	4.30%	
al Respondents: 93		

Q7 If you had food or beverage today was it good value?



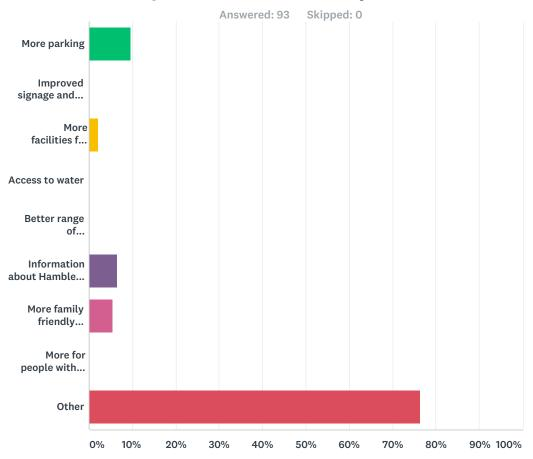
Answer Choices	Responses
Yes	68.82% 64
No	4.30% 4
Other (please specify)	26.88% 25
Total	93

Q8 Was your visit/day out here.....



Answer Choices	Responses	
Better than you expected	30.11%	28
Worse than you expected	1.08%	1
About the same as you expected	64.52%	60
Didn't know what to expect	4.30%	4
Total		93

Q9 What improvements would you recommend?



swer Choices	Responses	
More parking	9.68%	9
Improved signage and footways	0.00%	0
More facilities for visitors – shops, cafes, pubs	2.15%	2
Access to water	0.00%	0
Better range of accommodation	0.00%	0
Information about Hamble and things to do	6.45%	6
More family friendly activities	5.38%	5
More for people with limited mobility	0.00%	0
Other	76.34%	71
tal Respondents: 93		